

Butler University Digital Commons @ Butler University

Presentations

Center for Academic Technology

3-25-2011

Teaching With Technology: Strategies for Engaging the 21st **Century Learner**

Julianne Miranda Butler University, jmiranda@butler.edu

Kelley J. Hall

Follow this and additional works at: https://digitalcommons.butler.edu/it_presentations



Part of the Instructional Media Design Commons

Recommended Citation

Julianne Miranda and Kelley J. Hall. "Teaching With Technology: Strategies for Engaging the 21st Century Learner" Midwest Sociological Society. St. Louis, MO. Mar. 2011.

This Presentation is brought to you for free and open access by the Center for Academic Technology at Digital Commons @ Butler University. It has been accepted for inclusion in Presentations by an authorized administrator of Digital Commons @ Butler University. For more information, please contact digitalscholarship@butler.edu.




Julianne M. Miranda, CPCC and Kelley J. Hall, Ph. D

Midwest Sociological Society
March 25, 2011
St. Louis, MO

• • Overview

- Who are our students?
- Principles of engagement
- Social media/web 2.0
- Specific tools
- > Questions/answers

• • Did you know?



• • Participatory Culture

- Few barriers to artistic expression
- Support for creating and sharing creations
- Contributions matter
- Some degree of social connection
- Informal mentorship through peer interaction

• • Characteristics

- Affiliations (MySpace, Facebook)
- Expressions (eZines, Blogging)
- Collaboration (Gaming, Knowledge Quests)




• • Seven Principles of Good Practice

- encourages contact between students and faculty,
- 2. develops reciprocity and cooperation among students,
- encourages active learning,
- gives prompt feedback,
- 5. emphasizes time on task,
- communicates high expectations, and
- respects diverse talents and ways of learning.

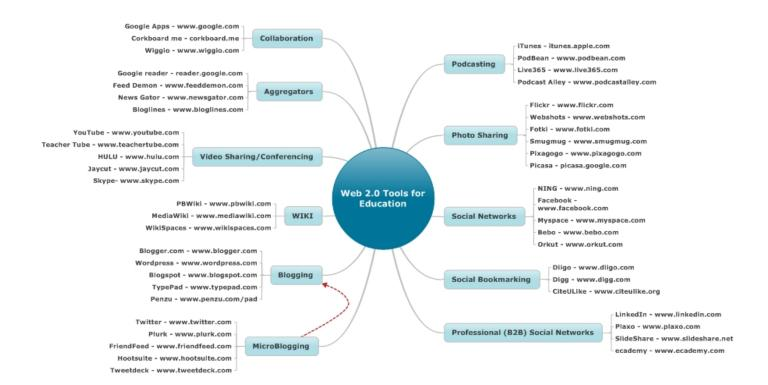
Best practices in action

| Principle | Strategy for Implementation |
|---------------------------------------------------------------------|----------------------------------------------------------------------------------------------------------------|
| Enrich and extend student to student cooperation | Group work using LMS, Facebook, or other collaborative online tool |
| | Peer editing, collaborative writing using a WIKI |
| | Use commenting feature of LMS, Diigo, Facebook or other tool to have students reflect on one another's work |
| Enrich and extend active learning | Simulating real-life experience, supporting apprentice-like activites |
| | Use social networks to connect to sociologists "in the field" |
| | Use polling or microblogging tools to interact with lecture |
| Support diverse Student Talents and Ways of Learning | Provide multiple means of presenting information – paper, digital story, blog |
| | Use discussion boards to "level the classroom" |
| | Encourage exploration of unknown technologies |

Gotoweb20.net



Web 2.0 Tools for Education



Exemplars



Using Diigo in Sociology

Diigo Discussion Groups Introduction to Women's Studies WMST140

To aid in class discussion, this course will use the social bookmarking tool Diigo, to post, annotate, share and discuss online materials such as academic and pop culture articles, YouTube videos, cartoons, advertisements, historical documents and more. Each student will be assigned to a group that will be responsible for posting materials to Diigo by 8pm the day before class (Sunday, Tuesday, or Thursday). Each group member should post at least one item with relevant insights for their assignment and class members should respond, comment or otherwise engage in dialogue about those posts. Everyone in the class is responsible for checking and responding thoughtfully to Diigo entries. The minimum requirement is once a week—I would like to see more than that from each student. However, one insightful post is better than several unrelated throw-away posts. Assignment of dates are noted on the syllabus. I will also announce Diigo discussion topics in class. These will serve as in-class activities or short homework assignments.

My goal is that class members will supply relevant, insightful research, information or examples that we can critique, connect and apply to the course and beyond. The larger goal is that we will create a learning community where we share information and resources—relevant tags (or keywords) will help us achieve this. This is a rubric for social bookmarking, for examining the process of recording and remembering key sites and URL's. The activity is in its simplest form at **remembering** level but as we add detail, explanations and structure it advances into **understanding**.

Rubrics for Social Bookmarking

| Level | Bookmarking |
|-------|-------------------------------------------------------------------------------------------------------------------------------------------------------------------------------------------------------------------------------------------------------------------------------------------------------------------------------------------------------------------------------------------------------------------------------------------------------|
| 1 | The user adds site to Favorites (Internet Explorer) or Bookmarks (Firefox) or adds URL to social bookmarking site. The user does not add tags (keywords) or comments. These locally stored bookmarks lack structure or organization. |
| 2 | The user adds a site to the Favorites or Bookmarks. The bookmarks are organized into appropriately-named folders. Or the user adds the URL to social bookmarking site. The user sometimes adds either tags or comments. The resources are added regardless of their validity or connection to course content or topics. |
| 3 | The user adds URL to a social bookmarking site. The student adds tags or comments. Tags are mostly well-constructed and suitable keywords. There is some shared/common use of tags (e.g. singular and plural keywords). There is some limited filtering on basis of validity to the course and unique disciplinary background (attempts validation). The comments or notes are simple. The user shares the bookmark with all members of their network |
| 4 | The user adds URL to a social bookmarking site and adds detailed, insightful comments and appropriate tags. The comments summarize the resource well and there is consistent use of shared/common tags with solid connection and validity to the course content and unique disciplinary background. The student shares the bookmark with appropriate members of their network. |

• • Questions?

- Julianne M. Miranda jmiranda@butler.edu
- Kelley J. Hall <u>khall@depauw.edu</u>